ANIMO OPTIVEND HS DUO TOUCH

Animo's new OptiVend HIGH SPEED DUO Touch produces large quantities of instant coffee within seconds – right at taste and temperature. Espresso, cappuccino, tea, chocolate or soup? OptiVend Touch is always ready for your next kick.

BENEFITS





HIGH SPEED

- + Single or double simultaneous output for cups and thermos jugs
- + Hourly capacity up to 150 liters (approx. 1.250 cups)
- + Very quickly; 2 thermos jugs coffee of 2 ltr. brewed in 77 seconds. 2 x 2 Thermos jugs: 160 seconds.
- + Tip-up cup tray
- + Easy to swipe 7" touchscreen with intuitive user-interface
- + 24 easily programmable beverages
- + Follow the brewing process on screen
- + Strength control (also for milk and sugar)
- + Screensaver for logo, images or advertisement
- + Nutritional information on screen
- + Inviting led at the outlet
- + Screen notification when the canister is (almost) empty



SYNTHETIC CANISTERS

 OptiVend accommodates from 2 to 4 instant ingedient canisters. More canisters mean more choice.







OPTIONS



- + Extra high canisters, for more capacity, on request
- + Various payment systems, including coin mechanisms (MDB)
- + Your company logo on the door

ACCESSORIES





- + Base cabinet
- + Cup dispenser
- + Water filter for reduced maintenance
- + Thermos jugs in three different sizes (1.0; 1.5 and 2.0 liters)
- + Full package of cleaning products

DEDICATED TO EVERY CUP WWW.ANIMO.EU

ANIMO OPTIVEND HS DUO TOUCH

- Single or double simultaneous output
- Up to 4 canisters for instant ingredients
- Dispensing height 115 (cup tray) / 235 mm.
- STOP button
- Intelligent Energy Saving Mode
- Cleaning progam (easy user support on screen)
- Usage counter
- Insulated stainless steel boiler with dry-boil protection
- + Adjustable water temperature control
- Black powder coated housing
- USB & SD card connection
- Telemetry compatible (EVA DTS/MDB/DEX-UCS)
- Available in white, black and green
- Energy label A+

TECHNICAL SPECIFICATIONS

	Dispense Time Cup (120 ml)	Dispense Time Jug	Hour capacity	Hour capacity Hot water
OptiVend 22 TS HS DUO	1 cup / 5 sec.	2 jugs (1.5 l)/ 60 sec.	1250 cups	105
	2 cups / 5 sec.	2 jugs (2 l)/ 77 sec.	1250 cups	105
OptiVend 42 TS HS DUO	1 cup / 5 sec.	2 jugs (1.5 l)/ 60 sec.	1250 cups	105 l
	2 cups / 5 sec.	2 jugs (2 l)/ 77 sec.	1250 cups	105

- + Boiler capacity: 5.5 l, stainless steel element, dry-boil protection
- Compatible with various payment systems (MDB)
- Water connection: 3/4"
- Rated power: 3N~380-415V / 50-60Hz / 9675W
- Also available: 1N~230V / 50-60Hz / 3275W

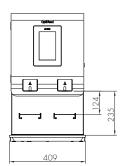
2 versions (Other configurations on request)

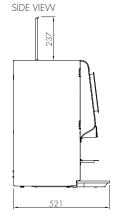
- Suitable for cups, thermos jugs
- Canisters: max. 4
- Drink buttons: 24 (3x8)
- W 409 x D 521 x H 686 mm

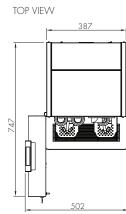




All dimensions in millimeters.

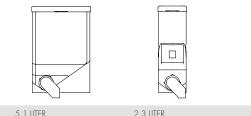






LARGE CANISTERS

Large ingedient canisters last longer between refills.



	5.1 LITER	2.3 LITER	1.2 LITER
Coffee	ca. 1300 g / 640 cups	ca. 500 g / 250 cups	ca. 300 g / 150 cups
Topping	ca. 3200 g / 265 cups*	ca. 1350 g / 115 cups*	ca. 750 g / 65 cups*
Cocoa	ca. 3600 g / 185 cups	ca. 1500 g / 85 cups	ca. 800 g / 45 cups
Decaf			ca. 300 g / 150 cups

* cappuccino

DRINK OPTIONS

Drink options depend on the ingredients that you select for each canister.

Adjustable controls make it easy to change the options.

DUO versions have two outlets for cups and thermos jugs.

DRINK OPTIONS	22 TS HS DUO	42 TS HS DUO	
Coffee (jugs)	✓	✓	
Coffee with milk		•	
Espresso	•	•	
Cappuccino		✓	
Coffee choc		0	
Wiener Melange			
Hot water (jugs)	✓	✓	
Espresso choc		0	
(Double) Espresso	•	•	
Hot chocolat (jugs)	•	•	
Hot milk (jugs)	•	•	

- ✓ STANDARD CONFIGURATION FROM FACTORY
- ADJUSTABLE SELECTIONS (DEPENDING ON THE CHOSEN INGREDIENTS)
- OPTIONAL SOFTWARE REQUIRED